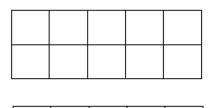
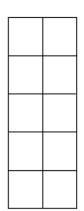
| Name                                 | Date                    |          |
|--------------------------------------|-------------------------|----------|
|                                      | <del></del>             |          |
| Whisner count as you draw the number | Fill one 10-frame first | Show you |

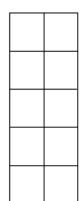
numbers with your Hide Zero cards.

12

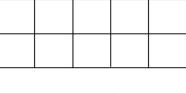


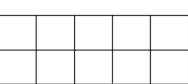
17





16





13

EUREKA MATH

Lesson 9: Draw teen numbers from abstract to pictorial.

Draw and circle 10 ones and some more ones to show each number.

Choose a teen number to draw. Circle 10 ones and some ones to show each number.





**EUREKA** 

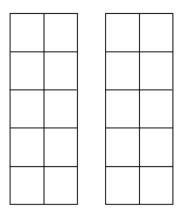
Lesson 9:

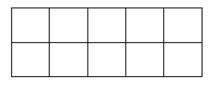
Draw teen numbers from abstract to pictorial.

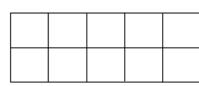
| Name | Date |
|------|------|
|      |      |

Show the number by filling in the 10-frames with circles.









Draw circles to show the number. Circle 10 ones.

18

14



Lesson 9:

Draw teen numbers from abstract to pictorial.



| Name                                  |                           | Date               |
|---------------------------------------|---------------------------|--------------------|
| For each number, r<br>Circle 10 ones. | make a drawing that shows | that many objects. |
|                                       | 11                        |                    |
| 16                                    |                           |                    |
| 20                                    |                           |                    |

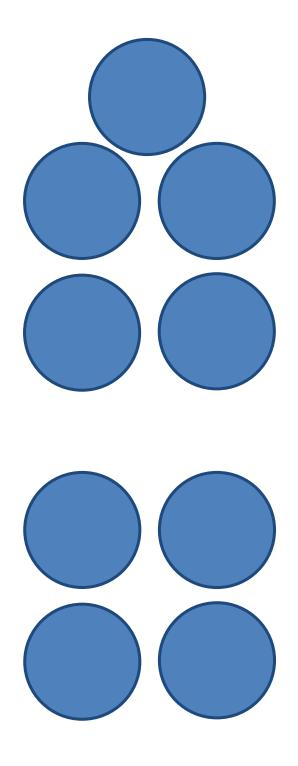
EUREKA MATH

Lesson 9: Draw teen numbers from abstract to pictorial.

| 19 |  |
|----|--|
| 14 |  |
| 12 |  |

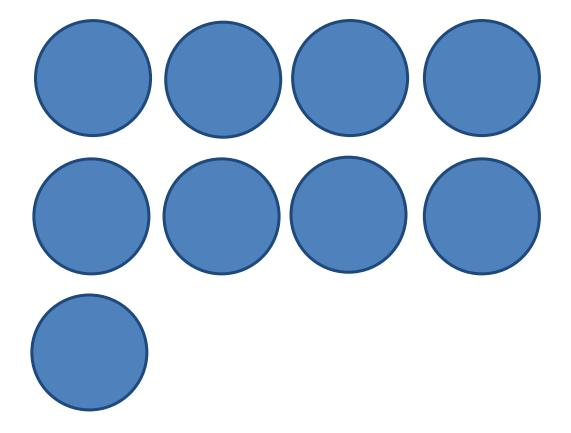


Lesson 9: Draw teen numbers from abstract to pictorial.



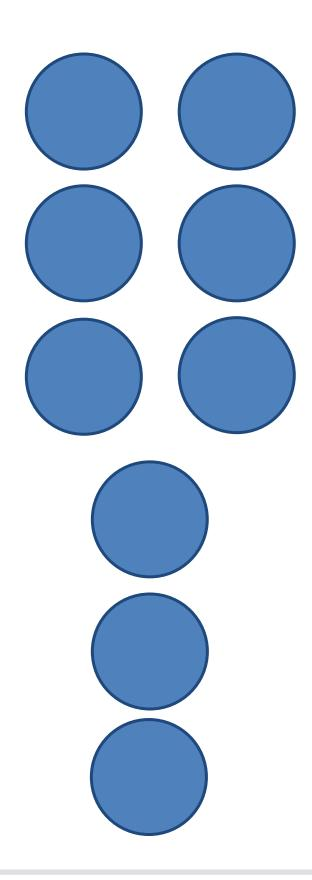


Lesson 9: Draw teen numbers from abstract to pictorial.



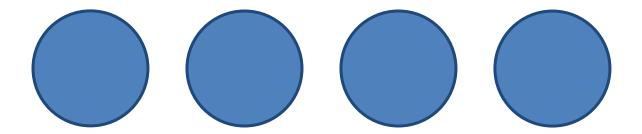


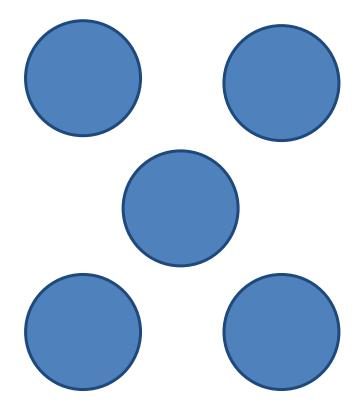
Lesson 9: Draw teen numbers from abstract to pictorial.





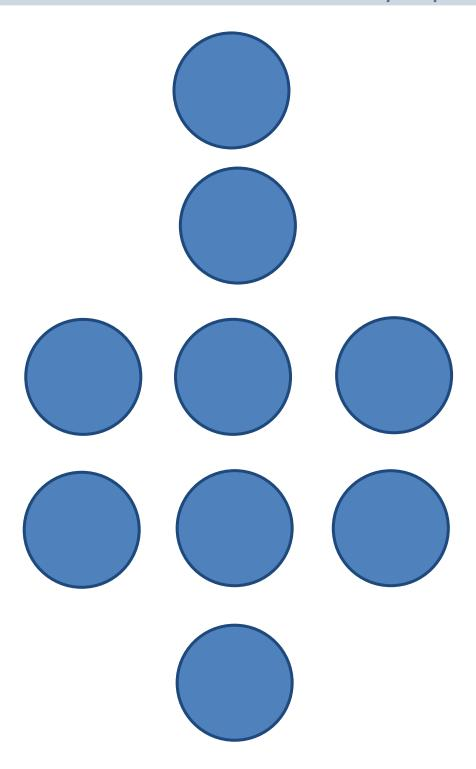
Lesson 9: Draw teen numbers from abstract to pictorial.







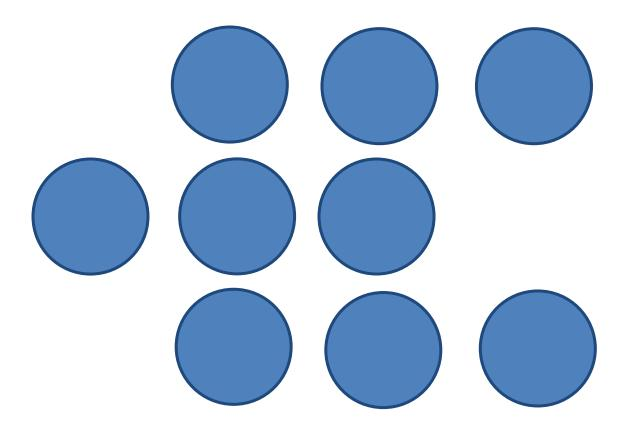
Lesson 9: Draw teen numbers from abstract to pictorial.






Lesson 9: Draw teen numbers from abstract to pictorial.





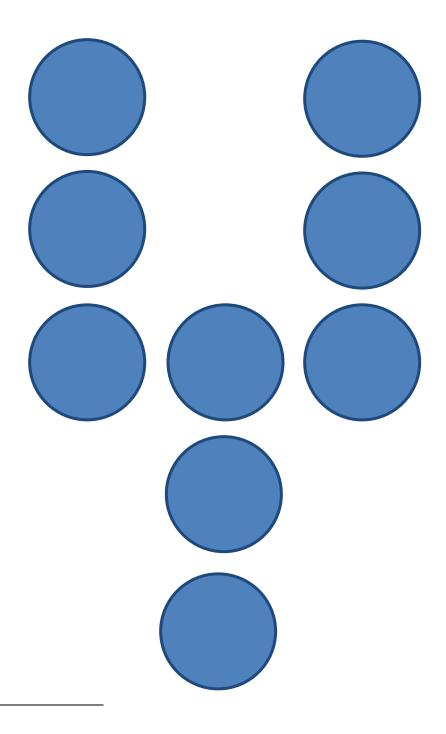


Lesson 9: Draw teen numbers from abstract to pictorial.



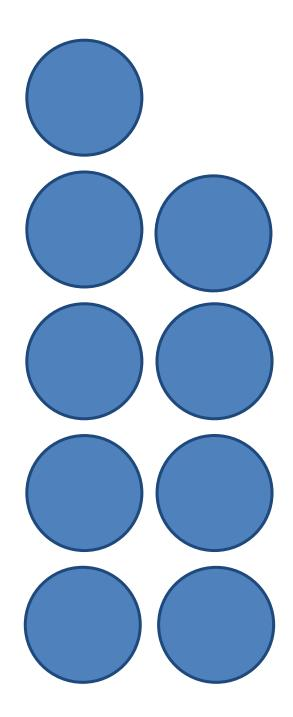


Lesson 9: Draw teen numbers from abstract to pictorial.






Lesson 9: Draw teen numbers from abstract to pictorial.





Lesson 9: Draw teen numbers from abstract to pictorial.



double 10-frame



Lesson 9: Draw teen numbers from abstract to pictorial.